

Cellular and Molecular Biology

E-ISSN: 1165-158X / P-ISSN: 0145-5680

www.cellmolbiol.org

Dietary fat intake and risk of bladder cancer: Evidence from a meta-analysis of observational studies

Jian Wang, Chuanli Wang*

Department of Radiotherapy, Linyi Cancer hospital, Linyi, Shandong, 276001, China

*Correspondence to: chuanli_wang@163.com

Received October 26, 2018; Accepted August 5, 2019; Published September 30, 2019

Doi: http://dx.doi.org/10.14715/cmb/2019.65.7.2

Copyright: © 2019 by the C.M.B. Association. All rights reserved.

Abstract: The association between dietary fat intake and bladder cancer had been inconsistent in the previous epidemiological studies. The aim of this study was to investigate the difference between fat intake and bladder cancer risk. Databases of PubMed, Embase, and Web of Science were systematically searched for suitable studies from inception to June 2018. A meta-analysis was performed to analyze the efficacy of dietary fat intake on bladder cancer risk. A Forest plot was prepared to indicate the relationship. Ten citations were used in this study. The Funnel plot suggested highest category of dietary fat intake could increase the risk of bladder cancer (summarized relative risk (RR)= 1.279, 95% confidence interval (CI)= 1.036-1.577, F=53.2%, $P_{for heterogeneity} = 0.019$). A positive association was found among European populations (summarized RR= 1.359, 95%CI= 1.027-1.798), but not in North American populations. The association was not significant in the subgroup analysis by fat type on bladder cancer risk. Egger test (P=0.239) and Funnel plot showed there was no significant publication bias in the included publications. In conclusions, compared with the lowest category of dietary fat intake, the highest category could significantly increase the bladder cancer risk, especially among European populations. As some limitations existed in our analysis, large scale studies with detailed amount of dietary fat intake are needed to verify our results.

Key words: Dietary; Fat; Bladder cancer; Meta-analysis.

Introduction

Bladder cancer, which is one of the most common malignant tumors of the urinary system, accounted for 90%-95% of all urothelial cancers (1). It was estimated that there were 430,000 new cases and 165,000 bladder cancer deaths in 2012 (2). Risk factors such as genetic factors (3, 4), secondhand smoking (5), diabetes mellitus (6), vitamin A (7), fruits and vegetables (8) and so on had been well documented. Previous paper had been suggested that dietary may be an important factors in the development of bladder cancer because many dietrelated metabolites were in direct contacting with the bladder epithelium during excretion (9).

High dietary fat intake had been confirmed the relationship with ovarian cancer (10), breast cancer (11), lung cancer (12), endometrial cancer (13) and so on in the recent meta-analyses. So far, numerous researchers had examined potential effects of dietary fat intake on bladder cancer risk (14-20). Meanwhile, some studies had demonstrated that people with highest fat intake had a higher risk of developing bladder cancer, compared to those with lowest fat intake (21-23). However, no consistent results were found in the publications. Hence, this meta-analysis was conducted to obtain a compendium of the current understanding of dietary fat intake and bladder cancer risk.

Materials and Methods

Search strategy and inclusion criteria

We conducted a systematic search of PubMed, Embase, and Web of Science databases for observational studies published from inception to June 2018 in English using the search terms: 'fat' OR 'saturated fat' OR 'monounsaturated fat' OR 'polyunsaturated fat' OR 'animal fat' OR 'vegetable fat' combined with 'bladder cancer'. All the studies enrolled using this strategy was checked independently by two authors; the articles that met all inclusion criteria were enrolled in the meta-analysis. The inclusion criteria were as following: (1) patients were diagnosed of bladder cancer; (2) observational studies; (3) the interested association about fat intake and bladder cancer; (4) available relative risk (RR) and 95% confidence interval (CI) for bladder cancer in fat intake.

CMB Ausociation

Data extraction

In our systematic review of the literature, the following variables were extracted from included studies: study, year, country, ages, study type, fat type, number of cases and participants, RR and 95%CI for bladder cancer. Two authors independently extracted the above mentioned data, and disagreements were resolved by discussion and consensus.

Statistical analysis

The overall summary effect sizes were estimated using a random-effects model. Forest plots and data analyses were performed using Stata version 12.0. A Q and I² test were performed to analysis the heterogeneity of the studies that included in this meta-analysis (24). The Egger's test (25) and Begg's funnel plots method was used to evaluate the risk of publication bias. A twosided P<0.05 was defined as statistically significant, except for heterogeneity testing, which had a boundary level of 0.10.

Results

Study selection and study characterization

A search of the PubMed, Embase, and Web of Science databases was conducted, and 10 observational studies (14-23) were enrolled, after excluding duplicated, irrelevant and non-full text articles. The flow diagram for the identified studies is shown in Figure 1. All studies were published in English.

This meta-analysis included 4,302 bladder cancer patients. Eight of the 10 included articles were casecontrol studies, and the others were cohort studies. Six articles came from Europe and the other four came from North America. Vena et al. assessed the risk of bladder cancer by subgroup analysis under 65 and over 65 years of age, respectively. We considered this report as two independent studies. Therefore, there were 11 studies from the 10 articles used in our meta-analysis. The characteristics of the observational studies are shown in Table 1.

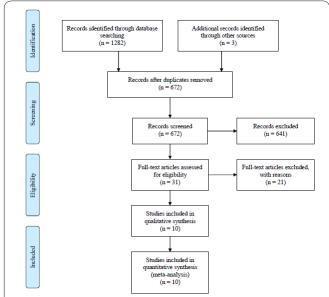
Meta-analysis

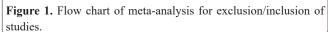
In our meta-analysis, the summarized RR was 1.279 (95%CI= 1.036-1.577, P= 0.022), suggesting a higher developing of bladder cancer with dietary fat intake (Figure 2). Significant heterogeneity (I^2 = 53.2%, P= 0.019) was found in the overall analysis. A meta-regression analysis was performed to assess the high betweenstudy heterogeneity. Results from meta-regression suggested that study design (P= 0.023) was significantly associated with this high heterogeneity. The I^2 reduced to 0.0% for cohort studies and 29.2% for case-control studies while we performed subgroup analysis by study design.

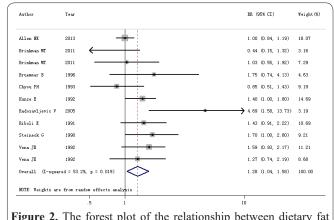
A subgroup analysis was performed to determine the relationship between fat type and bladder cancer risk. The results were negative for bladder cancer risk with highest category of saturated fat, monounsaturated fat, polyunsaturated fat or animal fat intake. When we performed subgroup analysis by study design, positive association was found in case-control studies (summarized RR= 1.432, 95%CI= 1.153-1.778), but not in cohort studies. A further analysis was performed to evaluate the geographic locations and risk of bladder cancer. Significant association was found among European populations (summarized RR= 1.359, 95%CI= 1.027-1.798), but not in North American populations.

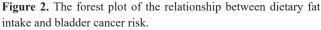
Risk of bias and sensitivity analysis

Results from Egger test (P= 0.239) and Funnel plot (Figure 3) showed no significant publication bias in the included publications. A sensitivity analysis plot









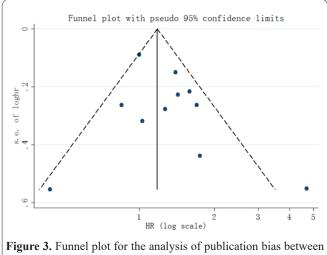


Figure 3. Funnel plot for the analysis of publication bias between dietary fat intake and bladder cancer risk.

was performed to analyze the sensitivity of the studies included in this meta-analysis, which indicated that no observational studies needed to be excluded (Figure 4).

Discussion

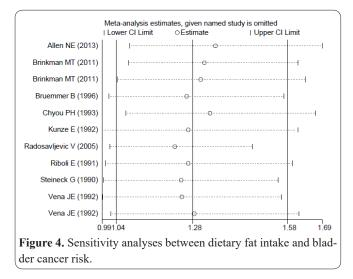
Although numbers of papers had published to assess the relationship between fat intake and bladder cancer risk, no specific evidence was detected based on the

Study, year	Design	Age	Participants, Cases	Country	Fat type	RR (95%CI) Highest vs. lowest	Adjustment
Allen NE, 2013	Cohort	50-69	469339, 1416	Netherlands, Norway, Spain, Sweden and United Kingdom	Total fat Saturated fat Monounsaturated fat Polyunsaturated fat	Total fat 1.00(0.84-1.19) Saturated fat 0.95(0.79-1.14) Monounsaturated fat 0.93(0.76-1.15) Polyunsaturated fat 1.19(0.99-1.42)	Adjusted for sex, age at recruitment and centre and adjusted for age (as the underlying time variable), smoking history, smoking duration, BMI and total energy intake, where appropriate.
Brinkman MT, 2011	PBCC	>50	586, 200	Belgium	Total fat Saturated fat Monounsaturated fat Polyunsaturated fat	Total fat 1.03(0.55-1.92) Saturated fat 1.17(0.65-2.11) Monounsaturated fat 1.02(0.55-1.89) Polyunsaturated fat 0.80(0.45-1.42)	Adjusted for sex, age, smoking status (current/ non-current), number of cigarettes smoked per day, number of years smoking, occupational exposure to PAHs or aromatic amines and energy intake (kcal).
Brinkman MT, 2011	PBCC	25-74	561, 322	United States	Total fat Animal fat Vegetable fat Saturated fat Monounsaturated fat	Total fat 0.44(0.15-1.32) Animal fat 0.52(0.20-1.33) Vegetable fat 0.39(0.18-0.86) Saturated fat 0.41(0.16-1.09) Monounsaturated fat 0.69(0.25-1.88)	Adjusted for age, sex, smoking status (current v. non-current smoker; pack-years smoked (categories: 0–10, 10–20, 20–30, 30–40, 40–50 and 50 +)), cholesterol intake and total energy intake (Q, kJ/d).
Bruemmer B, 1996	PBCC	45-65	667, 262	United States	Total fat Polyunsaturated fat Saturated fat	Total fat 1.75(0.74-4.13) Polyunsaturated fat 1.12(0.53-2.35) Saturated fat 1.49(0.69-3.21)	Adjusted for age, sax, county, smoking, and calories
Chyou PH, 1993	Cohort	46-68	7995, 96	United States	Total fat	0.85(0.51-1.43)	Adjusted for age and smoking.
Kunze E, 1992	HBCC	55-84	1350, 675	Germany	Total fat	1.4(1-1.8)	Adjusted for age and smoking.
Radosavljevic V, 2005	HBCC	64.92	260, 130	Serbia	Animal fat	4.69(1.58-13.73)	Adjusted for age and smoking.
Riboli E, 1991	НВСС	<80	1224, 432	Spain	Total fat Saturated fat Monounsaturated fat Polyunsaturated fat	Total fat 1.43(0.91-2.22) Saturated fat 2.25(1.42-3.55) Monounsaturated fat 1.48(0.98-2.23) Polyunsaturated fat 0.87(0.57-1.31)	Adjusted for calories minus calories from fat
Steineck G, 1990	PBCC	40-76	929, 418	Sweden	Total fat	1.7(1.0-2.8)	Adjusted for gender, year of birth and smoking.
Vena JE, 1992	НВСС	35-90	1206, 351	United States	Total fat	<65 years 1.59(0.93-2.17) >65 years 1.27(0.74-2.19)	Adjusted for age, education, and cigarette smoking (pack-years) by use of continuous variables.

Abbreviation: RR: relative risk; CI: Confidence Intervals; PBCC: Population-based case-control study; HBCC: Hospital-based case-control study.

Subaround	Number of studies	Number of cases	RR(95% CI)	P for trend	Heterogeneity test	
Subgroups	Number of studies				I ² (%)	Р
Overall	11	4302	1.279(1.036-1.577)	0.022	53.2	0.019
Fat type						
Saturated fat	5	2632	1.163(0.735-1.842)	0.519	75.6	0.003
Monounsaturated fat	4	2370	1.049(0.801-1.373)	0.727	33.0	0.214
Polyunsaturated fat	5	2632	0.926(0.686-1.248)	0.612	50.2	0.091
Animal fat	2	452	1.537(0.178-13.261)	0.696	88.9	0.003
Study design						
Cohort	2	1512	0.983(0.834-1.160)	0.843	0.0	0.558
Case-control	9	2790	1.432(1.153-1.778)	0.001	29.2	0.185
PBCC	4	1202	1.198(0.721-1.992)	0.485	48.7	0.119
HBCC	5	1588	1.501(1.196-1.883)	< 0.001	19.2	0.293
Geographic locations						
Europe	6	3271	1.359(1.027-1.798)	0.032	63.9	0.017
North America	5	1031	1.159(0.794-1.692)	0.445	46.4	0.113

RR: relative risk; CI: confidence interval; PBCC: population-based case-control studies; HBCC: hospital-based case-control studies.



observational studies. In this study, 11 independent observational studies were used involving 4302 bladder cancer patients and 484,117 participants. Our results revealed that people with highest intake of dietary fat could increase the risk of bladder cancer. Subgroup meta-analyses by different fat type, different study design (including different source of controls in case-control studies) and different geographic locations were also performed.

In fat type subgroups, there was no significant association between saturated fat, monounsaturated fat, polyunsaturated fat or animal fat intake and bladder cancer risk. Nevertheless, the results might not be very conclusive, because of the relatively small number of participants and studies used in the subgroups analysis. In geographic locations subgroups, significant association between dietary fat intake and bladder cancer appeared in European populations, instead of North American populations. Therefore, our results were more suitable for European populations, not in all population. In the subgroup analysis by study design, statistical significance about such association was also observed in casecontrol studies, not in cohort studies while only 2 cohort studies included in this meta-analysis. Therefore, it is necessary to have a larger sample size of the relevant

cohort researches.

We found significant between-study heterogeneity on the association between fat intake and bladder cancer risk. A paper had said that between-study heterogeneity in the meta-analysis is common (26), and it is an essential component to explore the heterogeneity existed in the between-study. Meta-regression was used to explore the causes of heterogeneity for covariates of publication year, fat types, study design, ethnicity and number of cases. Results from meta-regression suggested that study design was significantly associated with this high heterogeneity. The I^2 was reduced to 0.0% for cohort studies and 29.2% for case-control studies.

There were some limitations in our analysis. Firstly, the sample size in each stratified analyses was relatively small and might potentially limit the enough statistical power to explore the real relationship. Therefore, further studies, especially cohort studies, with a larger sample size were still needed to be further validated. Secondly, only English language articles were included, which may omit other languages studies. However, we did not detect any publication bias. Thirdly, nine of the 11 studies were case-control studies and only 2 were cohort studies. The selection bias, recall bias and some other confounding factors cannot be excluded; for example, some subjects may change their dietary fat intake after the baseline assessment. However, case-control design was a very important epidemiological approach in the observational study. Therefore, it is requirement for evidence from prospective cohort studies.

In summary, our results concluded that highest dietary fat intake compared with the lowest intake may be associated with the development of bladder cancer. As some limitations existed in our analysis, large scale studies with detailed amount of dietary fat intake are needed to verify our results.

Funding

None.

Competing interests None.

Acknowledgements None.

References

1. Babjuk M, Bohle A, Burger M et al. EAU Guidelines on Non-Muscle-invasive Urothelial Carcinoma of the Bladder: Update 2016. European urology 2017; 71:447-461.

2. Antoni S, Ferlay J, Soerjomataram I et al. Bladder Cancer Incidence and Mortality: A Global Overview and Recent Trends. European urology 2017; 71:96-108.

3. Zhang L, Wang Y, Qin Z et al. TP53 codon 72 Polymorphism and bladder cancer risk: a meta-analysis and emphasis on the role of tumor or smoking status. Journal of Cancer 2018; 9:3522-3531.

4. Yin X, Xiong W, Wang Y et al. Association of CYP2E1 gene polymorphisms with bladder cancer risk: A systematic review and meta-analysis. Medicine 2018; 97:e11910.

5. Yan H, Ying Y, Xie H et al. Secondhand smoking increases bladder cancer risk in nonsmoking population: a meta-analysis. Cancer management and research 2018; 10:3781-3791.

6. Xu Y, Huo R, Chen X et al. Diabetes mellitus and the risk of bladder cancer: A PRISMA-compliant meta-analysis of cohort studies. Medicine 2017; 96:e8588.

7. Tang JE, Wang RJ, Zhong H et al. Vitamin A and risk of bladder cancer: a meta-analysis of epidemiological studies. World journal of surgical oncology 2014; 12:130.

8. Vieira AR, Vingeliene S, Chan DS et al. Fruits, vegetables, and bladder cancer risk: a systematic review and meta-analysis. Cancer medicine 2015; 4:136-146.

9. Tang L, Li G, Song L et al. The principal urinary metabolites of dietary isothiocyanates, N-acetylcysteine conjugates, elicit the same anti-proliferative response as their parent compounds in human bladder cancer cells. Anti-cancer drugs 2006; 17:297-305.

10. Qiu W, Lu H, Qi Y et al. Dietary fat intake and ovarian cancer risk: a meta-analysis of epidemiological studies. Oncotarget 2016; 7:37390-37406.

11. Cao Y, Hou L, Wang W. Dietary total fat and fatty acids intake, serum fatty acids and risk of breast cancer: A meta-analysis of prospective cohort studies. International journal of cancer Journal international du cancer 2016; 138:1894-1904.

12. Yang JJ, Yu D, Takata Y et al. Dietary Fat Intake and Lung Cancer Risk: A Pooled Analysis. Journal of clinical oncology : official journal of the American Society of Clinical Oncology 2017; 35:3055-3064.

13. Zhao J, Lyu C, Gao J et al. Dietary fat intake and endometrial cancer risk: A dose response meta-analysis. Medicine 2016; 95:e4121.

14. Allen NE, Appleby PN, Key TJ et al. Macronutrient intake and risk of urothelial cell carcinoma in the European prospective investigation into cancer and nutrition. International journal of cancer Journal international du cancer 2013; 132:635-644.

15. Brinkman MT, Buntinx F, Kellen E et al. Consumption of animal products, olive oil and dietary fat and results from the Belgian casecontrol study on bladder cancer risk. European journal of cancer 2011; 47:436-442.

16. Brinkman MT, Karagas MR, Zens MS et al. Intake of alpha-linolenic acid and other fatty acids in relation to the risk of bladder cancer: results from the New Hampshire case-control study. The British journal of nutrition 2011; 106:1070-1077.

17. Bruemmer B, White E, Vaughan TL et al. Nutrient intake in relation to bladder cancer among middle-aged men and women. American journal of epidemiology 1996; 144:485-495.

18. Chyou PH, Nomura AM, Stemmermann GN. A prospective study of diet, smoking, and lower urinary tract cancer. Annals of epidemiology 1993; 3:211-216.

Riboli E, Gonzalez CA, Lopez-Abente G et al. Diet and bladder cancer in Spain: a multi-centre case-control study. International journal of cancer Journal international du cancer 1991; 49:214-219.
Vena JE, Graham S, Freudenheim J et al. Diet in the epidemiology of bladder cancer in western New York. Nutrition and cancer 1992; 18:255-264.

21. Kunze E, Chang-Claude J, Frentzel-Beyme R. Life style and occupational risk factors for bladder cancer in Germany. A case-control study. Cancer 1992; 69:1776-1790.

22. Radosavljevic V, Jankovic S, Marinkovic J et al. Diet and bladder cancer: a case-control study. International urology and nephrology 2005; 37:283-289.

23. Steineck G, Hagman U, Gerhardsson M et al. Vitamin A supplements, fried foods, fat and urothelial cancer. A case-referent study in Stockholm in 1985-87. International journal of cancer Journal international du cancer 1990; 45:1006-1011.

24. Higgins JP, Thompson SG. Quantifying heterogeneity in a metaanalysis. Statistics in medicine 2002; 21:1539-1558.

25. Egger M, Davey Smith G, Schneider M et al. Bias in meta-analysis detected by a simple, graphical test. Bmj 1997; 315:629-634.

26. Munafo MR, Flint J. Meta-analysis of genetic association studies. Trends in genetics : TIG 2004; 20:439-444.